# **Cleaning activities in the Netherlands**



Noortje Urlings and Fintan van Berkel 25th Voorburg Group Meeting Vienna, Austria 21 Sept 2010



## Content

- 1. Definition
- 2. Statistics on cleaning activities Structural Business Statistics Short-term Statistics
- 3. National Accounts
- 4. Conclusion



# **1. Definition**

NACE Rev. 1.1	SBI'93	NACE Rev. 2	SBI'08	Description
7470	7470	812	812	Cleaning activities
	74701	8121	8121	General cleaning of buildings
	74702	8122	8122	Other building and industrial cleaning
	74702	8129	8129	Other cleaning activities



Cleaning activities in the Netherlands

## 2. Statistics on cleaning activities

Structural Business Statistics

demography turnover

• Short-Term Statistics

turnover prices

National Accounts

•

production, value added

NACE Rev. 2 NACE Rev. 1.1

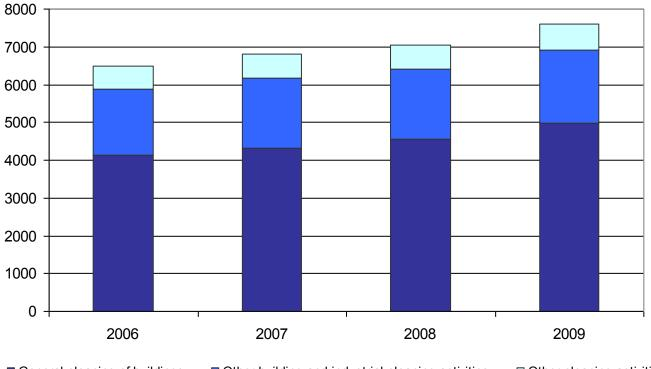
NACE Rev. 2 NACE Rev. 1.1

NACE Rev. 1.1



## **SBS - demography**

### Number of enterprises

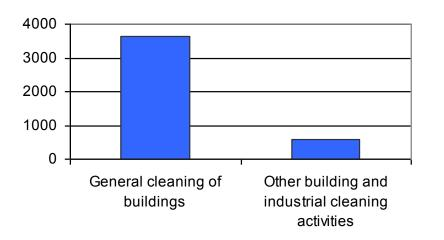


General cleaning of buildings Other building and industrial cleaning activities Other cleaning activities

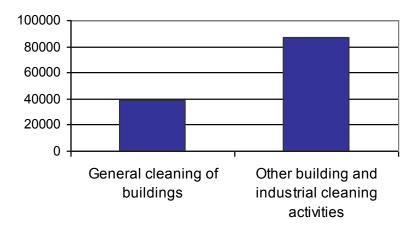
### Cleaning activities in the Netherlands

## **SBS** – turnover

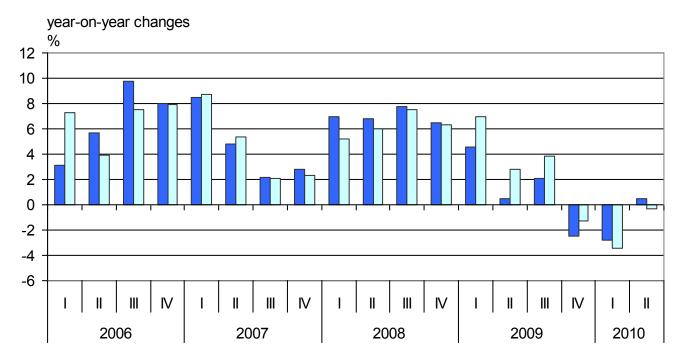
Turnover, net (mln euro)



#### Turnover per person employed in FTE's (euro)



## **STS – turnover**



**Turnover changes** 

■ Total cleaning activities □ General cleaning of buildings

# **STS** – prices

year-on-year changes % 10 8 6 4 2 0 -2 -4 IV IV II IV Ш Ш Ш Ш Ш Ш 2007 2008 2009 2010

– Turnover – Price

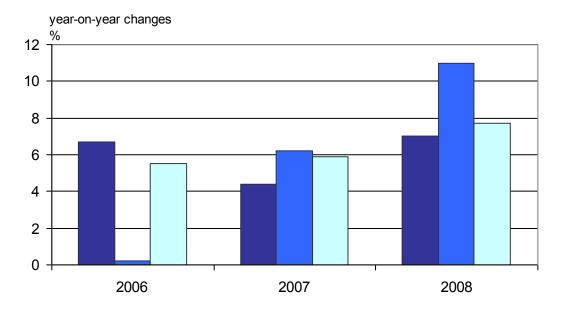
**Turnover and price changes** 

### Cleaning activities in the Netherlands

8

## **National Accounts**

- Making the National Accounts
- Comparing STS, SBS and National Accounts



Short-term business statistics Structural business statistics National Accounts

## Conclusion

- A lot information on cleaning activities is available in the Netherlands
- Improvements:
  - use of VAT
  - volume-indicator
  - information about facility services



### **Questions?**

